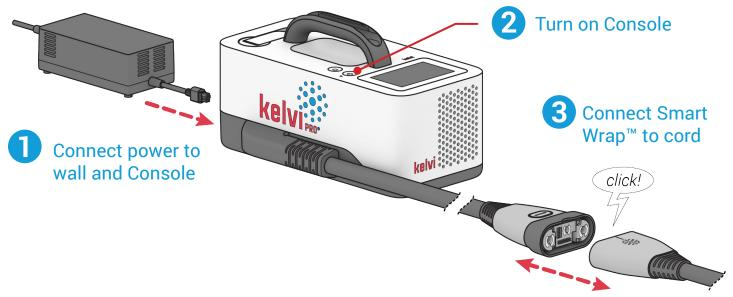
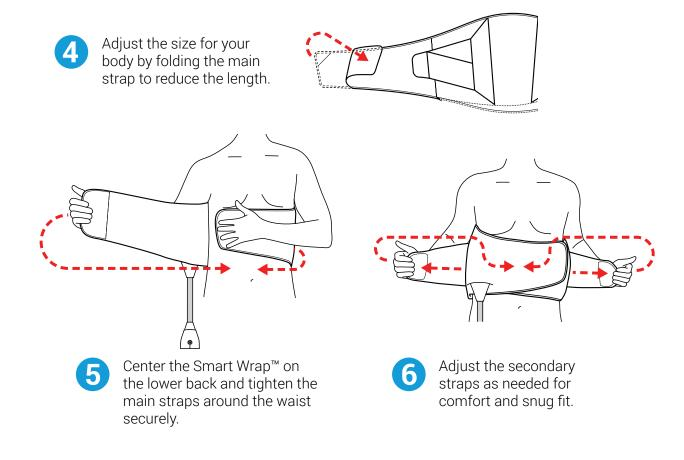


## Back Pro Smart Wrap<sup>™</sup> Quick Start Guide

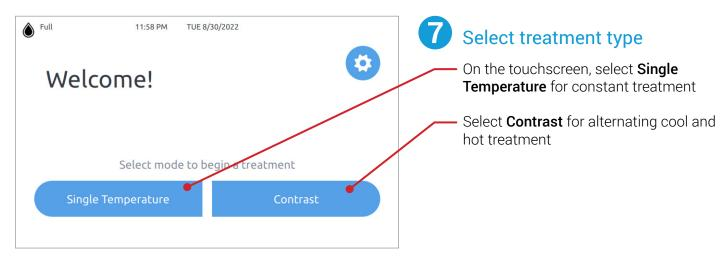
## Setting Up the Kelvi Pro<sup>e</sup> Console

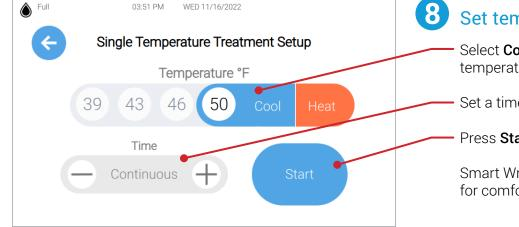


### Applying the Smart Wrap<sup>™</sup>



# Setting Up Treatment\*





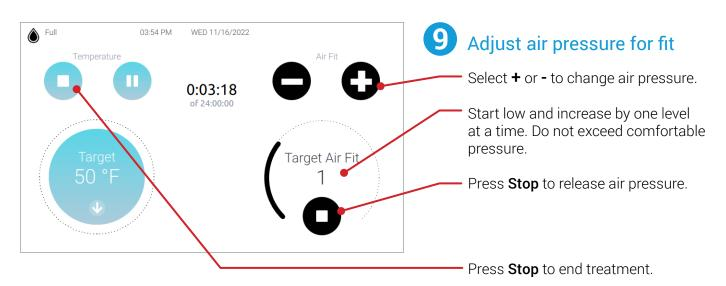
#### Set temperature and time

Select **Cool** or **Heat**, then select temperature.

Set a time limit or choose **Continuous**.

Press Start to begin treatment.

Smart Wrap<sup>™</sup> may be adjusted as needed for comfort during treatment.



\* Follow clinician prescription for treatment



Scan here for complete instructions for use



**IMPORTANT:** Read complete instructions including indications, contraindications, cautions, and warnings before using this product. For assistance in using the Kelvi Pro<sup>®</sup> System, contact your licensed or certified healthcare professional.



Kelvi | Hypothermia Devices Inc. | 413 N Oak St Inglewood, CA 90302, USA | (310) 492-5886 | info@kelvi.com