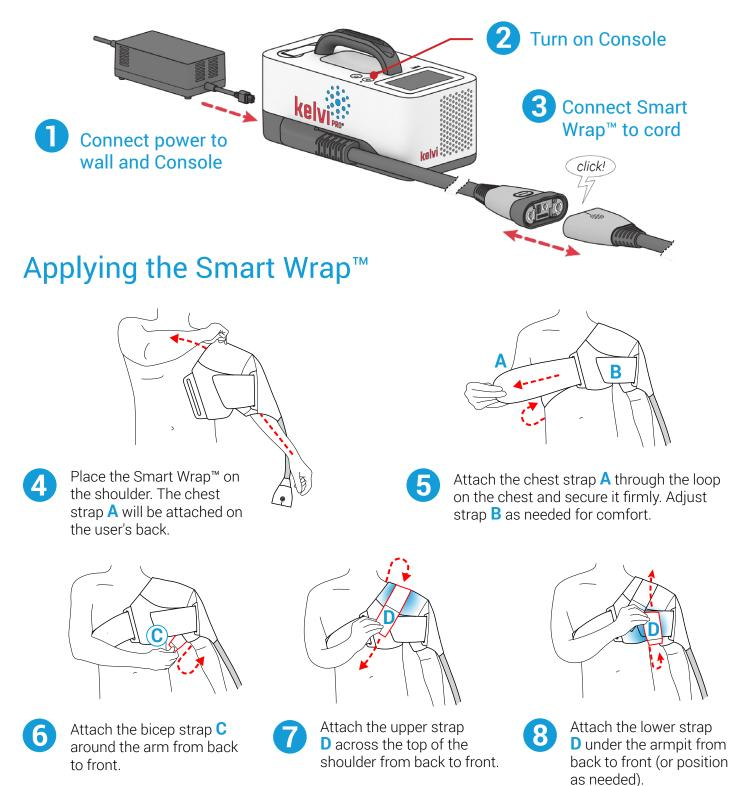
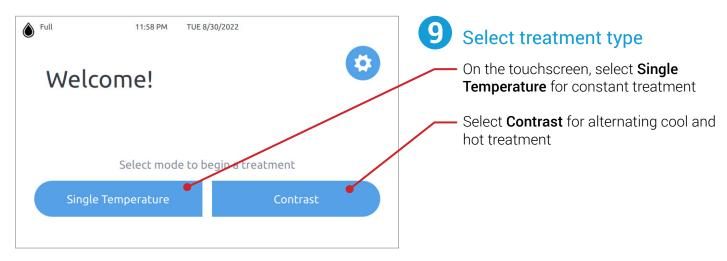


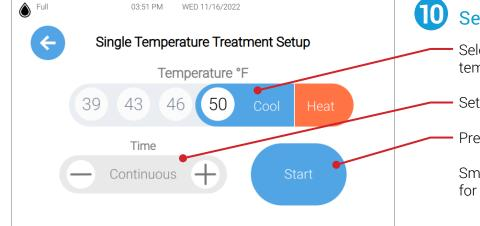
Shoulder Pro Smart Wrap™ Quick Start Guide

Setting Up the Kelvi Pro^e Console



Setting Up Treatment*





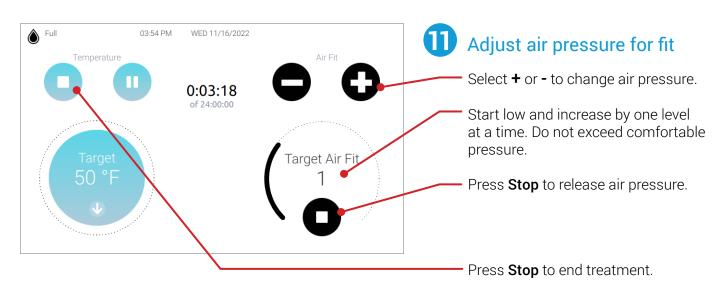
Set temperature and time

Select **Cool** or **Heat**, then select temperature.

Set a time limit or choose Continuous.

Press Start to begin treatment.

Smart Wrap[™] may be adjusted as needed for comfort during treatment.



* Follow clinician prescription for treatment



Scan here for complete instructions for use



IMPORTANT: Read complete instructions including indications, contraindications, cautions, and warnings before using this product. For assistance in using the Kelvi Pro[®] System, contact your licensed or certified healthcare professional.



Kelvi | Hypothermia Devices Inc. | 413 N Oak St Inglewood, CA 90302, USA | (310) 492-5886 | info@kelvi.com